WELCOME TO Fagranes Guesthouse MAKE YOURSELF AT HOME



CHECK IN

The address is Fagranes, 781 Höfn. The house is just located right outside of Höfn.

The **key** is in a locked keybox at the main door.

Guests can check-in at 17:00/5PM, if needing to check-in earlier feel free to message the host.

Guests can **check-out** is at 10:00/10AM. Please read more on checkout at page nr 5.

We reccommend taking a trip to the supermarket since there is no food provided in the house.

Please leave your shoes in the entryway.

WIFI

Network: Fagranes house

Password: Fagranes2022

FAGRANES.COM

2

BATHROOM

Towels are in the closet.

Extra **toilet paper** is in the sink cabinet.

Tap water is safe to drink.

Please put **used towels** in the laundry basket located in the bathroom.

DO NOT FLUSH — FEMINIE HYGIENE PRODUCTS, BABY WIPES, COTTON BALLS, Q-TIPS AND TISSUES.

HELP US KEEP THE OCEAN CLEAN



KITCHEN

Please use the cutting boards and do not cut directly on the counter tops.

Please use the hot pads when placing hot pots and pans on the counter top or table.

Please wash used dishes before leaving, feel free to start the dishwasher before check-out so the host can empty it when guests have left.

Please wipe down the counter tops before you check out.

If something is broken or not working, please let us know so that we can replace it for you.

Please leave the kitchen as it was when you arrived and thanks for helping us keep it in good working order!

4

COFFEE MACHINE

- Begin by checking if there is enough water in the water tank 1.
- Turn on machine by flicking button down 2.
- Wait for lights on machine to stop blinking 3.
- Choose a capsule, yellow is espresso, red is double espresso. 4.
- Make sure level is up 5.
- 6. turned toward you
- 7.
- 8.

Pull lever down halfway or until top opening closes Press top button for single shot or lower button for double shot If you have problems with the machine don't tempt to fix anything, please 9. use other coffee makers we offer french press and regular coffee maker. Look in cupboards. We also have coffee for you to enjoy.

Scan the the below code to view the video instructions.


"A kitchen is a good place to be, almost always the best place in the house."

– Michael Ruhlman





Put capsule in opening on top of machine and make sure flat surface is



CHECKOUT

Check out is at 10:00 am

Please wash dishes before leaving

Place used towels in the laundry basket in the bathroom

Place all trash in the trash bin in the kitchen.

Double-check for personal items

Close all windows and turn off lights

Just leave the bed unmade (but if you'd like to help you can place the bed sheets in the laundry basket).

Notify owner of departure.

Safe travels and hope to see you again soon.



6

FOOD AND DRINK NEARBY

Otto Food & drink – Facebook "Otto Matur og drykkur"

Pakkhús restaurant – pakkhus.is

Birki restaurant – birkirestaurant.is

Z- Bistro – Facebook "Z bistro"

Ósinn restaurant in Hótel Höfn – hotelhofn.is

Kaffihornið – kaffihornid.is

Íshúsið pizzeria – ishusiðpizzeria.is



WHERE TO GO

Hvalnes lighthouse

Stokksnes - Viking café

Hoffell hot tubs

Handraðinn (handcrafted products made locally)

Svavarssafn (museum)

Höfn swimming pool

This is just a small fraction of what we offer in this area,

for more information go to visitvatnajokull.is



8

Gamla búð visitor center

Fláajökull

Heinabergslón – Heinabergsjökull

The Thorbergur center

Jökulsárlón – the Glacier lagoon

Diamond beach

EMERGENCIES —

Please call 112 in case of an emergency, you will be conneted to the police or a doctor.

In case of an emergency related to the house, please call the host +354 845 2629 – this number should **ONLY** be called in emergencies, in other cases contact us by text message through this number or send us a message through Airbnb.

LAUNDRY ROOM

WASHING MACHINE

Aðalþvottur – Cotton Aðalþvottur Eco – cotton eco Straufrítt - synthetics Viðkvæmt – delicates Ull/silki – wool/silk 20mín – 3 kg – 20 min 3 kg - Cotton and synthetic items lightly soiled or once worn Aðalþvottur 20gráður – cold wash Vatt-teppi – duvet Sportklæði – jeans Vatnslosun /vinding – empty and spin

DRYER

Bomuld – cotton Blandet vask – mixed cotton Syntetisk - synthetics Hurtig torring – quick drying Tidsstyret torring – time controlled drying Varm luft – warm drying Kold luft – cold drying Skjorter – shirts Strygetort – iron dry Sarte tekstiler – black clothes Uld – wool Handklader - towels Sengetoj – bed sheeets Udendors toj – outdoor garments Sensorstyret torring – (orange) – sensor controlled drying Manuel torring – (grey) – manual drying


If not wanting to use the dryer then it's possible to use the clothesline located outside behind the garage. There are clothespins located in the laundry room to be used for the clothesline outside. // Það eru þvottasnúrur fyrir aftan bílskúrinn og er ykkur velkomið að nota þær, það eru þvottaklemmur í þvottahúsinu sem er hægt að nota.

There is a drying rack in the laundry room that you're welcome to set up anywhere in the house. // Ykkur er einnig velkomið að nota þurrkgrindina sem hangir uppá vegg í þvottahúsinu og setja hana upp einhversstaðar.

DINING TABLE _____

The big dining table in the dining room is extendable

- Not extended 1.
- Pull out the "leaf" og extension "flap" 2.
- Pull out the "wing" of the table 3.
- Place flap/leaf on the extended wing of the table 4.







INSECTS DURING SUMMER —

Here in Iceland we recently have discovered "lúsmý" which are a type of Mosquito but much tougher and more aggresive.

They bite, so you'll no doubt end up with a couple of bitemarks after your trip to Iceland but here are a few tips.

- Close all windows from 17:00 10:00 (overnight) 1.
- If not wanting to close the window we reccommend turning on a fan. 2.
- Essential oils lavender, tea-tree, lemongrass, peppermint. All of these 3. oils repel the flies, you could blend it in water and spray on you, windows and clothes or put drops behind your ears and on your wrists.
- It itches, if you get bitten it will itch, a lot. Try putting a drop of sanitizer on 4. the bites. You can also buy creams from the pharmacy (I recommend getting a tea tree cream)
- The bites should be tiny red spots, it can get infected or if you get blisters 5. you probably have allergy, so if you feel like there is anything unusual about your bites go see a doctor straight away!

RECYCLING

The bin for bottles and cans is in the pantry


The bin for plastic, paper and cardboard (and other recyclables) is also in the pantry

There is a bin for household waste under the sink (not recyclables) Milk cartons and other food containers (recyclables) must be rinsed before putting it in the recycling bin.













THANK YOU FOR STAYING WITH US

F A G R A N E S . C O M

